New-Generation Modelling and High-Resolution Simulation

^{*}Aykut Zongur¹

¹Project Office Directorate, Ministry of Energy, Ankara, Turkey Corresponding Author: Aykut Zongur

Abstract: The try- and take- the clothes- on virtual surfaces is a long-continuing journey including many processes in itself. This continuum starts from the new generation of surfaces up to the last end of the tailor-fitting for an animation. We initiated the long-running design by seaming up of the inter-seams betwixt the pieces and proceeding with combining out the figures with these parts, and make the finalé with an unprecedent outfitting ability, respectively. We recreated and animated our models for having an up-front superiority over the other on-shelf rivals wherefore this directly originates from the unmatched realism by ours. It's highly-refined in realism terms and also in the context of recent-fineness perspectives, it's recently at the highest-standards with the chain of proposed-techniques we offer. We've qualified our workflow-scheme providing much more realistic results that have ever been presented in one design & simulation system until now.

Keywords: Physics-based modeling, Virtual Modeling, Computer Simulation, Physically-Based Animation.

Date of Submission: 11-09-2017

Date of acceptance: 23-09-2017

I. Introduction

Dynamic animations and even the nurbs themselves have been the trend topics in the last few-years and was predictably a challenge for our provisions with the old visually-repelling sides that have already been left behind. The anti-dynamism incapacitate the virtual-reality even by merely taking the clothes on & make them drape like seamlessly as a non artifact. We are destined to the realistic-displays of the outfits for the mannequin models. The main-principals have got to have an outlook like authentic in where the illusion happens as much as it is possible. We make the setting as far as we can in the way we want. We made it inasmuch as too good to be true. The fact is that the clothes must be draped in a way that no one could realize if it is fake or not. The surroundings will be mostly on how much crowd should be there by taking the readily-proffered past methods into consideration. Various proposals are made for real and even for the surreal purpose of refinement. We propose an adjustable-skinning and rigging as the hotbeds for the current period of time and also for the near-future time. One term also passes in reflecting the complex-nurbs analyzes that were made in the control of the top models: Deformations come into here play-making for this our topology-play [9]. When the model also get out of control, our new remeshing function is offered for there in response to that.

A more active mesh edition need arises for the hot points of the meshes that lay out on the surfaces. The locked point is indeed the hot-pursuit of visually-attractive outcomes even by activating the meshing-reformation actively and handing-over the mesh-enriched surfaces to the next generations for that actually. In cure of the eye-catching results, our-intention was an exactly striking animation-in-general. A striker animation is among the remaining fields of interest with and on the view at the hangers of the shop-windows since from the first start. So this is the last chance for a tailored-fitting right there before the final check-out. Having got the template of the nurbs on body, we shall emulate the check rooms on how they fit onto the virtual models. We are suiting for the realistic exhibitions that derived from the initial designs on the nurbs of body surfaces.

On lookers at first sight, the design of our mesh-rich surface is splined over the built-area zone so that the next up order is clothing-out the garments in order for making a well cover-up on the mannequins just as with the high complex-structured surfaces. Surface areas are lied down on both the body surfaces and the garments' surfaces. We are mostly interested for the inner-faces of nurbs and for the outer-faces of the skins as the surfaces that're yet to be the ones that were given place in the main theme of this article. But though much is being done for exploring the faces of surfaces, it will be yet hot to train the data that is to be worn on. The statue of bodies are called as the human avatars in this context of where there is an only one female-gender. The mirrors towards the trials is going to be taken for the direct-3D right-through the try-on rehearsals. Trainingsequence for to train our dataset is not in unlimited-number of characters and not only limited to an one femalecharacter either. Before all of our first-intentions, it comes to calibrating with the high-resolution indicator nurbs alongside the realistically-draping moves. So the number for training and sorting the data were not the only issues since our exemplification comes up with a newer trainer to show how it is looking like afar and for show if they have a vivacious-outlooking from the outside out while draping over the object bodies in a seamless way. The highly-realistic animations and feeling like havin' dynamic-content are going to be far beyond the services offered by today's commercial pattern design and simulation softwares. Our overall-system is specially-designed for the regeneration of next-level meshing that passes over the final-state of the animation liveliness and the buoyant-factoring for an unlocking the low-resolution scenery. The outlooks for the scene-series having got much more buoyancy ever than before our proposal and even more than ever before.

II. Initialization

The knitting surfaces could possibly be represented with one 3D spatial-approach for the both piecewise linear polynomial spaces of the 2/3-Dimensionality states. The representative surfaces are more conveniently approximated by the linear polynomial functions such like the way they would be estimated from approximating their subspaces for the approximation of the supspaces. The moment the surfaces have been tessellated with the mesh-forming triangles, we could build continuous piecewise-polynomials in such a way that will take us to higher-dimensions. But this kind of tessellations would not be easy to install when the floor-complexity is high. Implementation has done the triangularized-surface by making a dish to the constant piecewise-spaces. The interpolant-dish is the splines that are dished in the earlier stages of this era.

The boundary polygons encloses the 3-Dimensional surface from the perimeter. The triangulated-mesh could become attainable by reforming the local meshes in triangles [1]. The transformation of local meshes into triangulated-elements can even be possible also. Triangulated-meshes are reformed with triangle-sets. The intertriangular crosssections is situated on the corners of the edges. Triangle-corners can't move over any other edges of any other triangle. Nodes are always equal to the corners of the pre-defined mesh topology. The wing-span is ranged from the inter-(ior) to exter-(ior) boundaries, respectively. The gauge of the mesh-greatness is in triangular-units that are locally calibrated on local (greatest edge length) and globally on global ($a = \max aT \forall T \in \overline{T}$) scale. The fineness-of-meshes is refined by the formula down there which is originating from this origin. In sake of the mesh-the-great, the fineness is measured according to the here following:

$$b_T = \frac{a_T}{r_T} \tag{1}$$

where a_T is the local mesh size, r_T is the diameter of the circle and b_T is the bullion parameter in where the elements are scribed inside to that and eventually the inscription is made.

Triangulated output \overline{T} is a regular-provider for the below one:

$$b_T \ge b_0 > 0, \ \forall T \in \bar{T}$$
⁽²⁾

This condition-zero prevents each-triangle from excessing to marginal-values by providing avoidance from the triangular-inequality violation. We've grounded -the piecewise function spaces- on the regular-shaped triangulation for the starting line up of points to be meshed. We have initially initialized the equations for the elliptical-conditions ever since that we get to the unknowns and set out the upturn of the initial-values soon after they were equalled on the base of solo triangle-equality in a demarcation-like initial zone. In the ranks of initialization, the boundary-values falls upside inside out our intended-areas of-interest. The remeshing have become self-imposing by the all accepting-states of our triangle mesh-sizes s_T for which the endless-number of elements are valid. Top-down minimum requirements were to be satisfied over a period of time ago since we get used to those ones from one conditioning to other one just as well as the variant-conditions that varying over the boundaries. These inequality equations are in evaluation at:

$$\lambda < \frac{a_T}{a_{T'}} > \lambda^{-1}, \ \forall \forall T', \forall \lambda > 0$$
(3)

This sort of representations have been selected for the triangle-meshes with the finite elements of n_n and n_t for which one of these ones are held at N and A as the matrices of the node and of the adjacencies matrices consecutively.

The node-matrix N is the size of 2 x n_n , and the adjacency-matrix A is 3 x n_t . The clock- or counterclock-wise partial and full-orderings are the options without have much difference in inter-stellar formations. The orderings would most probably be a distributive-operation but neither an associative and nor a commutative one either. These notations are valid in general but also valid for the other spaces of finite elements before we have made annotations for the finite-element functions even from each of them as much as possible. Tetrahedral-holding is stored-up in form of polygonal-meshes in 3-dimensional partitioning for the storage-purposes. A general-tetrahedral involves 3-rows to 3-nodes in N-matrix, and 4x4 for A Matrix.

A. Preparations

Our algorithms have been enabled to produce newer generation of meshes in semi-automatical fashion. From the perspective of our design, the rigid-bodies are armoured in immediately complete outfit-production with a systematical-chain of ordered-functions as with the overlay-splining for the auto-generated meshes where they are refulled just only in-seconds. Automatical-fulling workflow paves the way for the mesh content enrichment and enriching the content of meshes such that the meshes could get better than the initial-status of that just as it was initially laid-over. Although the shape of the surfaces were still to be refilled, they have not yet evolved into a X-factor in that state of dimesionality from where they have passed over there. Actually the handlers for the 2D-mesh-generators are utilized at therein so that they could have been quite adapted to the majority of 2 or 3-deckered rebuilding.

Major-grounds have been set-off from the initial-points, the points that had been taken out to the level of triangularity together with the support of arrangers for the relating point mappings on triangles are overlaid by our c.f. algorithm. This solution-process is invoked by the nurbs that would be generated in any time soon. In practice, despite everything seems all right, the triangles that are found to be equi-lateral is unusual. The located triangles is unusually found equilateral. Whereupon we are to start take over the existent-algorithms before the each corner of the edges cross over the angles that weren't usual to be optimally greatest of all angles from advance [3]. But the triangularization elimination-phases were under-way around the boundaries of the problem that have to be well-posed just as in the corresponding rational isometry for the triangle-series of geometrical transactions.

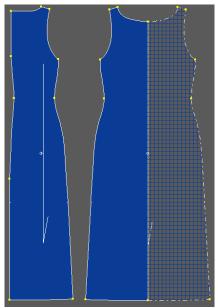


Figure 1. Initial state replacement.

The re-design of the essentials are the ones that are for the night-dress patterns. The right- and the leftpieces are redesigned once and either one of two is rotated by $180^{\circ}/-180^{\circ}$ for the reusing-purposes. The panel allows the involvement of the manual-manipulation that would mount and assemble the pieces on the workbench in one-piece and in one time during the time of sewing. And the general-structure is made up from the tetrahedral-sequence that hasn't been triangularized yet nor polygonized neither.

Since from the early-phases of the meshes-initialization, our-own assembly-function assembles the given points of matrix under a new one matrix form. One of the other arguments of our function is the maximum-length of the triangle edges. Our function will afterward decide on, if any, how many of those starts to pass under one threshold-passage. The procedure-fetters is manufacturing a one node matrix N, one adjacency matrix A and an one edge matrix E involving the nodes of the triangle-edges in addition to this node-number of the meshes that is involved-in the matrix too. This secret of the E matrix is hidden in the closed-circuit for the final meshes implicitly.

B. Building from the Blocks

The self-written function gets a far better-topology (in form of basis-matrices) with an argument for triangular matrices. This has its own-triangulation procedure in itself though. The newly-formed mesh is rightly reshaped from the right set-on-topology. And in the large-scale, the matrix is hopefully the sparse one; but it is dense one of in often or however it might be even in mid-dense mesh matrices that are gonna be

decided-upon the topology of the default settings. The topology is restructuring and modifies the geometry of the initialization and cuts out this delimitation-problem. The new forms of this mesh-topology were found either in the form of constructive-solid-geometry and differential-geometry as well as this might be both discrete and of time-dependent series.

Here we have all the control-parameters for the arguments of there. Numbered-one priority for here is all about calibre-controlling of the intended mesh-polygonization. None of the tri-sided triangles can even be greater than the pre-specified value which is equal to that, but might not even higher than that value of point. The following control caliber-parameter is particularly-specified for the growth-factor and stability-factor meshes-in-particular. Here of the value is ranged in-between the precedingly-determined mid-range upper- and the lower-bounded intervals. The next control-parameter of the enclosurement-zone is worked-out in our surrounding. The in-site triangulation on the border-lines of the point-nodes does also inclose the control-points for the exception-case when getting out from control at inbounds if not at out-of-bounds [6].

Algorithm of triangularization processing for the polygonal surfaces.

1: replacement (vertices, edge);

2: encirclement (Eq. 6, Eq. 5);

3: polygonize (edges);

4: **for** nodes <= max_size **do**

5: Lower_Bound < polygonal_elements < Upper_Bound

6: **for** points != spline⁺ **do**

7: replacement (a_T, r_T) ;

8: end for

9: end for

10: decirclement ();

Our algorithms for herein is as follows; the triangulated mesh is passing-to our hands at here after all. At the first-start, here our algorithms have a good start for triangularization by first replacing the points with the edge nodes. Secondarily, the bounding-zone is surrounded by our topology. Thirdly, what is taking place in-turn is the triangulation of the edges for taking part of that. The loop we are entering into will pull a bound-check for the upper/lower-boundaries on the newly founded-edges. And inside the inner-loop, the node-points are mounted to the triangles that have been inscribed to the center of the circle. With being under-siege the final shot of iteration shouldn't have been immovable. By here our algorithm, we would have our mesh generated and our recreated mesh would be ready for surface-cultivating and ultimately culminating in quadrangulation textures within a quadrangle-structured states.

Here the interception of the spline⁺ annotates a 1 reversible-phasor. This 2-phase annotations take place as an invertible transitory passageway for the passes from each one by one. The B-type spline is brought about when the midnode-points of the triangles have been interpolating. It happens in the backward direction where the splines recur to the implicit interpolation right from the midpoint of the triangle pointer nodes. They are the inversion of each other one. The other one is the inverse of the second one & the counter other is the one of other too. B-splining implies too much linearly-interpolated values for the mid-points on the triangles from the values that belongs to those node points. The backward-way splining reverses the course of the problem in an irreversible way for the reason of why we have these intermingled-phases.

C. Angular Calibration

What extent of fineness for the mesh-with-calibration was made certain afterwards the meshes had been given to the manipulation. The refineness is gauged-with the unique measurement-units. That happens with quite some differences from the preceeding ones [3]. The ready-made ones for the graph-elements such as nodes N, edges E, triangles T are the ones that have been made use of in the trio-matrices. Calibrated-qualities are down here by our reformulation:

$$c.v = \frac{a^2 \sqrt{3}}{3h_a^2}$$

whence this comes to a meaning for the value of calibration, a is an equi-sided equilateral triangle and h_a is the projected side-depth. We set the contraints on our problem of calibration right after the calibration-value directly starts passing as unequal to the two-thirds of the critical thresholds that is taken neither higher nor lower than the average-fineness of triangles that forms the meshes. The taken-calibration value is the determiner for the prospective-refineness of the apparel that are the rising in the future-levels. It would further present the best-of-possible visualization for that as it can be possible even underneath the current conditions we posted it up.

(4)

INTER-ADAPTATION

In the interim-examination of the problem, it is revealed to be scalar- and an actual elliptic-problem in detail. And as we had to have designed an operating-mechanism for a one exact solution to the mentioned problem, the equation-system is to be functioning someway out like here below:

$$-\nabla (a \nabla u) + b \nabla u + cu = f \quad on \ [\Omega]$$
⁽⁵⁾

The gradient values are extracted-out from each triangle-center for an alternator hand-over. a, b and c are the variable-characters. u is an one solution to this problem and is much like waiting the maximum probability for that vector-valued solutions. Ω are the borders that are worked-over them. But this isn't used on alone. The problem is solved with a sequence of solution lay-up's for the successive initial-triangularities. Triangular-meshes are adaptively-recreated first by solving the differential-locking problems, and then the selection of the triangle-set is trailing in turn by means of the advancing-triangles. In that mean, the solutions of the differential locking-equations have been reiteratively rewritten over there.




Fig. 2. Prepared night-dress is uniformly refined and post-processed

(a) Pre-processed anti-dynamics is revolving in varying style,

(b) Convex Hull is draped after a disparate post-processing.

This process will further go up with our new triangle-selection function for us till there can't be started finding any new triangle to select any more. We made the redefinition of our own triangle-selection method with the inclusion of all possibilities for our own peculiar and this is one a ad-hoc specialization-technic for the self-servicing function mode. We have upsampled the indicator-function alongby the geometric-errors in which we utilized the right-selection of the next generation-meshes from where the meshes transit pass to the refinement. The function-update is in currency and valid in the regeneration of meshes, and the mesh-design wasn't at the world-class caliber formerly [4]. Coefficients are updated by holding them up-to-date even in such conditions that the mid triangle points have ever been replaced over. u had the recent updated solution. The inter-alternation in the gauged-indication recalculations were all for the adaptation of domain & range fields by giving rise to the new function-arguements. The error estimators are successively re-adjusted according to the selection criteria. We have poised the problem-specific tolerance criterion for the problem on these poly-inequalities:

$$ester = residual > tolerance * golden_ratio;$$
 (6)

$$gr = \max\left[\max(\vec{f}) * h^2, \max(\vec{a}) * \max(\vec{u}) * h^2, \max(\vec{c}) * \max(\vec{u})\right];$$
(7)

where h is the minimum sides of the triangle in the whole mesh. And gr make the tolerance-limits move independently from the both topological and the differential-locking equation systems. The process will halt if and only when the triangle-population has reached to max. element-cap [2]. This process will even be deactivated when enough number of triangles had reached to the upper-bounds of the limit at that time.

The coefficients for all are naturally depending on the base-solution u (which is necessarily-particular to the solution when that has been approximated as the locker nonlinear-equations). But despite the fact for the dependency-norms, equations weren't first that much time-dependent function though. The coefficients are almost bounded to the solution; but even the same one is not valid for the time-dependency of all-time exceptions as well. The tolerance-level factors would supersede in place of the x-factor wherein the problem is taken under control of the instinct candidate iterations. Also the refinements are even not limited-with the triangle-selections for the next-generated meshes. All of the rectifications aren't limitless and are all outbounded by both the boundary-contraints and the here in maximum triangle-constraints number. Starting-meshes are required for making a new start of it and next pass to the equational-adaptations concurrently. By this quick-adaptivity, we are quickly getting the nonlinear partial differential-system refined as if we have a refinery at that moment [8]. The nonlinearity of the tolerance-values is the one that is out of the minimal initial-values in the nonlinear editions for the nonlinear-residual and those are especially passed by the values to the solvers for the passage of iterations that vary from the initialization to the adaptation.

Soon after we refer to the principles of what we faced-with the design particulars towards us, the geometric calibration works are overcome by the hand of our manual readjustment technics up to the moment that we cut into the remodelling of the 3D shape-models [16, 17]. Both are concurrently done in manual-fashion in full-automated mode in any way we follow.

INTER-REFINEMENT

Our refinement procedure steps in here and sequentially gets the all nodes in-numbered order. So all the numbered-nodes are listed-in a way like they have the some particular-nodes of the location-numbers. All nodes have one particular-number for the refinement-process. The numbers which are numbered in grouping of the nodes are recalled with their indices. Here of the indexes are controlled with the indexed-numbers of the triangles over the meshes. The refinement-works is specially-performed for regular serial take-in the node matrix N, edge matrix E, triangle matrix T, the topology \overline{T} , and anyway gave us a more refined-mesh in-turn, and our this premier refiner passes in place of mesh-refineries by doing far greater and superior work than the former states of the arts. Then we posted-up a sequence of refiner which we have extending that to the applications as our special. We have extended out the extents of u to newer-dimensions hereby the framework-in-current. Why we have made use of such linear-splines in the function-extensions are due to the remeshing-makings. The piecewise-granularity of the extension-functions make the extended-meshes finer in an extensive way on contrary to the inextensible behaviours of the most ever-changing surfaces. The interpolation process is cascadingly-splined into each B-splines. The uniqueness of the optional-selection for the chain of technics is at our discretion and we might split the whole into either external/internal-style of formation at here at all.

For the sake of the above classical-partitoning, this is the field-of-study that is passing far-beyond the front-lines of its own-scope. As for our grid-refinements, these are the first to base upon the ordinary-rectifications [5]. The previously-specified triangles are partitioned into four sub-elements as originating from the original state. The largest-edge is the one that ought to be refined at where the each triangle's largest edges have been cut-into two [4]. Quickness and speedness is the two criterion that are to be overtaken on the other hand of the divergent spline-polynomials that are the ones which will have out-gone already. The delimitated-one was going to be functioning as the one last arguement for the integrity. Outside the geometrical-boundaries, the worked-on geometry had have the liability for the untriangulated part of that will to be refined and the elegancy of that will be maintained till the last distorted point remains. The demarcated polygonolizations have also been conducted for the triangularity-regularity such that the best-fine is accessed with in the area out of bounds.

New-Generation Modelling and High-Resolution Simulation

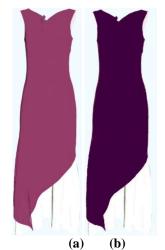


Fig 3. Unprocessed fabrics & Processed-materials collocates

(i) Initial-state of the Hull just before passing to processing,

(ii) Hull is on the road to having been undergone post-process.

It isn't a mandatory nor was an obligatory for seating the right triangles over the right places onto the surface of the domain-areas but this condition have always been preferable in order to have them in proper seating. In spite of owning a regular seating arrangements, the seating of the right-cornerstones in the right points was an absolute priority. We've written a wide variety of several-functions for the distinctive relocation of the last current trailer point-nodelocations providing that the triangular meshes are in independence. Ours is a controller function for the control of the triangular meshes by the hand of our point-node locations. With this way of increased reality, mesh-refiners are brought in the wake of the post-processing. We amplified our refinery for the meshes in right-proportion. These functions have two-main arguments; one of which is the maximum number of iterations that is directly proportional to the ones we decided to make it optimized by our technique. The two of the arguments which we have in our pocket is alike an optimal-value for that is iterating in maximum number of iterations. This timer will let it go till a priori that we prespecified preceedingly, in other words, reiterates as maximum as possible with respect to a predefined number of iterations till bounding to the upper boundary limits for there.

$$W = \arg \max_{W} \left(\sum_{i} \| W. \vec{\alpha}^{i} + \vec{\beta}^{i} \|^{2} - \lambda . \| W \|^{2} \right)$$
(8)

where the adaptation-varied mesh-shaped refinement recurs. W is the power matrix for weighted linear system of equations. There is α that exists for the original structure of general-meshes and β -the-structuring-elements' existance reason is for enriching. λ is the Lagrange-constraint value right out there.

$$W.\vec{\alpha} \le \vec{\beta}^n \tag{9}$$

where N is an armour-clad hull number. Mesh-shape is refined over our progressive-enrichment program. The spacings way passes from this program of builder for the unit-elements by the assistance with an upsampling-wise addition. The futurity of the weight-factored matrix will be factorized in finitely-structured elements on our current base mesh-space range.

In the depths of our workflow, each point of the meshes isn't located on the elements of the edges which they are leaning-to [7]. Each mesh-element dislocations are on the edge-leaning lines. Here for the each particular location of the mesh-points, functions are leading us to the polygonal-centers that are collocated with adjacent-elements. The polygons which are in-adjacency relation with the contiguous-triangles are moved-forward to the centers of polygonal elements. Our process is on-going streak upon satisfying the one golden-ratio. Every time our lock-functions control the prior-conditions for this ratio, the super-imposition on here becomes bi-conditional for the settings. Our function is reset way-back from the first-start of the demanded refineness over the triangle-layout where there were not registered much increase in the continuation process upto the point we arrived to the exterior-boundaries of the max. iteration limit. This process won't stop unless there isn't too much improvement in the fineness of that with the iteration-numbers we're seeking for an attracting results as with our own contributions to the accounts of the refinery.

New-Generation Modelling and High-Resolution Simulation



Fig 4. Unprocessed vs. Processed red-colored clothing.

We have seeking for the maximum possible delicate alternative that can be possibly attained with our work-frames. We cut out this process whose ways pass from such kind of passageways that we've had to carry over lastly overdue a such specific-limitations as we would have to turned over the direction of the turning-points just in case of the changes in the boundary-checkpoints. Unless the limits hadn't been reached to itself, there we had the opportunity to stay for the improvement of meshing-framework on both the global and the local-scale from the either two aspects of each one concept by keeping up the process on which we've initialized at the very beginning of the first sections of this text-paper. We have made more robusted-process and give a booster start for the course of our given arguments to the one that would have been lifted-off. Our self-initiative is required even if not much elegancy advancement in that had been met yet with the one of other one again. In the flow of the process, this going-on couldn't run to the infinity as much as that is infinitely going.

The distinction of the object-shape sets from the sets of object-clothes requires distinct-object reshaping apart from the simulations [18]. The annexation was in-progress for manually selecting the best fitting on the axial dimensions and the expansion modelling for the each other one of the free body objects. Replacement of b-type interpolants with the splines are gradated by starting from the initial values up to the upper-boundary values [19]. The modelling is realized as an on-shelf manufacture for the inter-connected mesh that crosses over the each concept of us within the passed-time we left behind [20].

III. Experimental Results

The realism of the animations is in direct-proportion with the ancillary reinforcement-parceling and partitioning. Newly-reformed surfaces will never be the same except for the ones in our general-mesh contours. The domain-surfaces were boosted-with the highly-enriched armoring and with an affluent armoured-surface field-domains. The internal-principles of the overlay parcelization are re-touched with an overall re-building on the surface areas. For the groundwork treatment of the re-built fields, our operators solve the elemental-lacknesses of remeshed-surfaces since as it was the main-reason for the low-resolution configuration in animations. The area zoning is generally reconfigured in cure of the best possible-option that could be yielding for an internal proliferation in overall.

As the restructuring is taken action in an alternating-fashion, the new recreations will have been forwardlooking with a new free-style manufacturing. We modulate the finest mode of the art and configure it with the final-fashion of the stylized-walks over the runway so that it can be as authentic as possible. We will have made catwalk-style animations by the help of our own-made joint-multiple techniques. But by the end of our openended states of our fabricated end-products, this brings us more closer to the verge of success as for the fashionable-ways. Our recreational-fabrications have an unique out-look for a way-out of breath-taking outerappearance as well as it is from the origin of our covered surface-floor. If we will to realize the fine-art concept presented out at here, we deem our artwork we project out there is the most possible finest-art that one would be possible in the designs and most probably the finest-artifact in the fashion-design of our era. The generic surfaces of ours would tend to drape realistically, and have a real outlooking from the outside facade. It conforms with such-other pattern-design forms of today's world just in place of the reference for the originality-templates so as to the pattern-design stencil's of here. The closer the business gets to reality, the authentic the one will be in our hands with the ones that would have been added additive-reality to the essence-state of them. An original state of the templated-configuration have improved to the mould-caliber reconfiguration for our surrounder-texture. The reality would have been unmatched if the iterations had been so advanced with a few more steps far further than the latest models of past that was once being in the plans at first times.

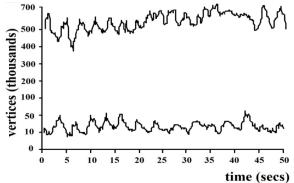


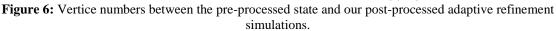
Figure 5: Simulation is quickened but not worse than its initial state in the mean time for making use of our inter-refinement procedures in the manufacture of lively-motion with firm extensive-surfaces of fabrics-materials. Frames from the runway-style walk sequences are simulated within our optimal inter-adaptation at the time of animation. Firmness and impermeability were both simulated adaptively and optimally.

Either the classical-simulation techniques also freely-simulate the models; but when doing this, we faced with the following challenges, respectively: Computation & Reality. Our offered-resolutions are taking the samples to the higher-resolutions without having any on-ready propulsion in-line. This is so as to processing without an extra-factor of propulsive-solvers on manual. Reference scenes in absolute world-coordinates are peculiar to the inter-changing distances right there. When it comes to the highly-adaptive refinement for the higher amount of workloads, our model-driven rebuilding has come into service with newer modern learning techniques in constructing more finer meshes.

The high-number of intersected-edges that found in the meshes is fulling the training-set and together with the all others that are for filling the vertex-formed testing sets are all crossed-checked by any one of the cross-validation methods. The resolution is getting better-off and improved a lot either. The resolution-enhancer is already evalued in the priori estimates and the estimation in the posteriori was proved to be well than ever. For the remeshing of the base mesh, our methodology can constitute such creations that references are subsequently passed from the former to latter and will be referred to that later on. We are virtually building up our model in the frame of our initial conditions subject to the boundary conditions at the interim of general-increativity.

The meshes-in-general were refined anew and were carefully reinforced all-togetherly than with the initial-state of the meshes that solely lies over the dual-dimensions. We carry the nurbs of the 2-dimensional layers for 1-D to m-dimensionals in a transition from the 1D-storey building to 2D-storey building that doesn't indefinitely-to-remain there with the proceeding from the 1-D first and then next pass to 2-D therat the moment of the second pass from 2-D to 3-D. And we are in such high-dimensions that would be solely refined with mass-constructor refiners at the place in where we'd engage with the past two-topics have spent most of our time and have dealt-with each others distinctively. More specifically, when there are some points that stringing-up in the paint, then those points would finally turn out to be the defunctory nodes. There is no more room for these hanging up nodes, and neither one could be overruled by the others that have been hanged-up.





One of our intentions was the dimension-elimination along the points in number. Dimensional-cropping was handled by our own hands in the manual-mode of action. We reduced them to theirselves over the preprocessed batched-data. We hold the nodes at the linked-in points that have been together with and the points which interests us were held at a seperate lists. In spite of the fact that the array-list sizes we're holding are limited to the restricted-size of the collections excluding many nodes from the elements of mesh, the other topic that foremost concerning us in the main was how can be the minimum angle made equal, is equalized to the maximum of the whole topology. We didn't allow the acute angle fall downward from a certain level of value. This severely affected the quality of the final-mesh with our finite-element method which was in operation for searching and seeking for the best of one finite-element-space. This side-effects of the function for finite-zone floors induces to a lot of severe declines in the delicacy of flooring ground by several means. Besides these, the mean of the curvature's mean was to get the points that're specifically-refined on the outer-space boundaries. The mean-curvature is recalculated while refining the exterior-boundaries over the points. As the high-end of this, these interested-areas will be much more refined than its previous-state on that and field of interests are repeatedly refined over the other coarsely built-in initials. But at the very far last-end of this process-end, the computational-costs were a little bit costly as far as the lastly-initialized points were moved-over the boundaryedges. This is the process in which we have costs lesser than that with the lateral function-builders, since they moved over the lately-formed points on the boundaries.

Cost is originated to the center for having had such perilious reactions to the actions of degradating the elegant points by the way of this major degradation in the elegance of the system. And it's such a wavy work as the points-direction had been reversed to the other end that would overturn the well-organized floors in the opposite direction of the surface-organization which would have occasionally been cluttered-up at last. We've sought after a several various-techniques for the refinement of the meshes and looking-after a special-one for the triangular-elements of our embroidery knitted-in meshes. These adaptive-refinements on the longest-edge dissection will have guaranteed to make them the normatives of each states until it has been adaptively updated correspondingly to that and also accordingly to the principles for the arrangement on the both hands of the meshes.

 Table 1. The figures of an exhibition-display analyzes of the resolutions are exemplified herewith a one dress in

 the night

The unveil of the Night-Dress	# Vertices	#Triangles	Single (sec/frame)	Animation (sec/frames)
Initial State	10693	17377	47	29
Processed State	587794	1112128	38	22

The results have been taken from the workstation-computers which have got an Nvidia Quadro FX 5000 high-end video card owning that an unshared 2-GB memory size on-port, and this machine is equippedwith the dual-quad core of 2.00 GHz processor-endowed computer-power. It is supported by a 8 GB-RAM as with the hardware-support that were in circuit for the implementation of the display-exhibition simulations also.

We calibrated our displays with the parameters from which we make inferences relating to the nonparametric estimations and exhibit them in the showcase of our display-windows as if they are on-display on one of our show windows. In accordance with the results that we arrive to, we fetch-in them by altering the view-ports on our workbench, and what we figured-out from there is the our functional-design that' cutting the edge of processing-times. Posting-up the high-views is directly-related with exhibiting a brighter-displayer for an original facade that we could have long setting out there. The well-assembled standard that we seamlessly set was to standardize the net gliding-over for a direct immediate high-resolution right now.

The more realist-displays led to more dynamic animations at the same time. In terms of an authenticity for the structure of the meshes, this restructuring of the surfaces have also included a restricted constraint problem on how we're solving the issues at the dimensions that weren't infinitely-sized unless inactivated to become rich-in meshes which are made-up from an infinite number of triangular-polygons and enabled to get rich of an affluency in either way. The animation we recover is not assembled in a restriction for meeting the golden-ratio of fidelity. Our models ought to be under the services of high-society with the higher-expectations for to make a context-rich texture but nothing else. Visually realistical results are manufactured by this way but an optional ways are also found for the dimension-selection for the replacement of the initial-clothing parts which have been left to the customization of the user-options with many manual-effort is being left at there. Groundworks are demonstrable for the each cover-hulls at that point. Our system's weaponary would be in rebuilding an infinitely-variable sized covering-hulls by the finite number of elements. The animation-manufacturing settings were tuned-in a serialized-production line of us. As we have visually-created a good-looking and dynamic animation by way of realism terms, we posted-it in our interstellar-stargate post-up display-hall in a high-octane way without any major visual-forfeit from the animation-reality and simulation-fidelity at all events

IV. Conclusions

In the highlights of this work, one full workflow from the 3D ground-truth markings to the virtualsimulation is introduced with an unrestricted-powered retouching. Besides modelling, an optimized-reanimation at any time soon culminates in the customization of refinement with an optimality-added working as fine as possible. We were to reshape the models by making the computerized-modelling of the 3D real-world objects at this stages of the simulation by the latest-arts of the animation.

We brought off newer resolution to the problem of which are well-posed by our estimations of the object-model shapes in 3-D and with at least delay at total. As we are making the animations of 3D shapes under noisy-surroundings, we are remodelling our initial models of objects on 2D contours. We attached a bunch of estimators to our 3D building animators and the feature-selection is taken into play for the assorted simulation models. The modelling was fully-automated to elevate them to highers. The restoration of the imitative 3D simulations is in full-automatical processing. In the finale of the 3-D restorative modelling, the new model is dynamically formed from the representational assembly that prepared for a self-adapting simulation and autoadaptive animation makings.

References

- Joe Barry, "Three-dimensional triangulation from local transformations", Journal on SISC, vol. 10, pp. 718-741, 1989. [1]
- Martin Stynes, "On faster convergence of the bisection method for all triangles", Mathematics of Computation, vol. 35, pp. 1195-[2] 1201, 1980.
- Ivo Rosemberg, "A lower bound of the angles of triangles constructed by bissecting the longest side", Mathematics of Computation, [3] vol. 29, pp. 390-395, 1975.
- M. C. Rivara, "A 3-D refinement algorithm suitable for adaptive and multi-grid techniques", Communications in Applied [4] Numerical Methods, vol. 8, pp. 281-290, 1992.
- [5] M. C. Rivara, "Algorithms for refining triangular grids suitable for adaptive and multigrid techniques", International Journal for Numerical Methods in Engineering, vol. 20, pp. 745-756, 1984.
- [6] C. L. Lawson, "Properties of n-dimensional triangulations", Computer Aided Geometry, vol. 3, pp. 231-246, 1986.
- W. R. Buell, "Mesh generation A Survey", Journal of Engineering for Industry Transactions, vol. 95, pp. 332-338, 1973. [7]
- A. Merrouche, "3D Adaptive Mesh Refinement", Communications in Numerical Methods in Engineering, vol. 14, pp. 397-407, [8] 1998
- [9] D. Terzopoulos, "Elastically Deformable Models", SIGGRAPH of ACM, vol. 21, pp. 205-214, 1987. [10] K. Fukunaga, "Introduction to statistical pattern recognition", Academic Press, San Diego, USA, 1990.
- [11] M. Kass, G. Miller, "Rapid, stable fluid dynamics for computer graphics", Computer Graphics, pages 49-58, 1990.
- [12] Y. Ma, S. Soatto, S. Sastry, "An Invitation to 3D Vision", Springer Verlag, 2004.
- D. Baraff, "Dynamic Simulation of Non-penetrating Rigid Bodies", PhD thesis, Cornell University, 1992. [13]
- [14] E. Catmull, J. Clark, "Recursively generated b-spline surfaces on arbitrary topological meshes", Computer-Aided Design, pp. 350-355, 1978.
- M. Kass, "An Introduction To Physically Based Modeling", Introduction to Continuum Dynamics, ACM SIGGRAPH, 1995. [15]
- [16] W. Strasser, A fast finite element solution for cloth modelling. Pacific Proceedings, 2003, pp. 244–251, 2003.
- M. Müller, "Physically based simulation of objects represented by surface meshes", Computer Interfaces, 2004. [17]
- [18] D. Zhang, "Cloth simulation using multilevel meshes", Computers & Graphics, vol. 25 (3), pp. 383-389, 2001.
- [19] X. C. Wang, "Multi-weight enveloping: Least-squares approximation techniques for skin animation", Computer animation, ACM Press, pp. 129–138, 2002.
- A.Witkin, "Large steps in cloth simulation", SIGGRAPH, pp. 43-54, 1998. [20]

Aykut Zongur. "New-Generation Modelling and High-Resolution Simulation." IOSR Journal of Computer Engineering (IOSR-JCE), vol. 19, no. 5, 2017, pp. 56-66.