# Arduino Based High Way Vehicle Security System

K.Samanthaka Mani, D.Pavan Kumar, G.Sai Prakash, P.Venkatesh Kumar

Department of Electrical And Electronics Engineering, Jawaharlal Nehru Technological University,Hyderabad,Telangana Department of Electricaland Electronics Engineering, ACE Engineering College,Ghatkesar, Telangana

Department of Electricational Electronics Engineering, ACE Engineering Contege, Onaixesar, Tetangana

**Abstract**: Nowadays most of the Accidents on Highways are because of Weak security systems in the vehicles. since there is no proper alerting system when the nearby vehicle approaching the ongoing vehicle this leads to moreAccidents. This project demonstrates a highway vehicle security system with an alerting signal and Buzzer. When any vehicle approaches the rear window of the vehicle it glows a bright LED with buzzer and It will glow until the vehicle over takes. And there will be a signal to indicate and gives buzzer for safe highway driving. The light automatically emits and gives a buzzer when the approaching vehicle reaches less than the set distance and it will alert the driver even during the day, giving additional safety during night and when a vehicle at rest. **Key Words**: 8051 Micro controller, Sensor, Buzzer, Led light, Display

Date of Submission: 22-02-2020 Date of Acceptance: 06-03-2020

# I. Introduction

Here we propose an IOT based highway vehicle security monitoring as well as controller system that automates highway security system .The system uses Microcontroller based circuit system to monitor. We use ultrasonic sensor based security system that provides the safe journey during driving .The system shows current densities to help monitor accident conditions on roads. Also the system provides an option to the controller and provides safe journey. This system can provide very user friendly and reliable security system. In the contemporary world, urban mobility is one of the unprecedented challenges to be tackled in the administration of a big city. This paper analyses the ever growing urban population around the globe and discusses about the traffic systems in densely populated cities like Los Angeles and Amsterdam. Further, an advanced traffic management system is proposed, implemented using Internet of Things (IOT).So, to overcome this we need a safe and secured system to be monitored and that will monitor the entire traffic system

# **BLOCK DIAGRAM:**

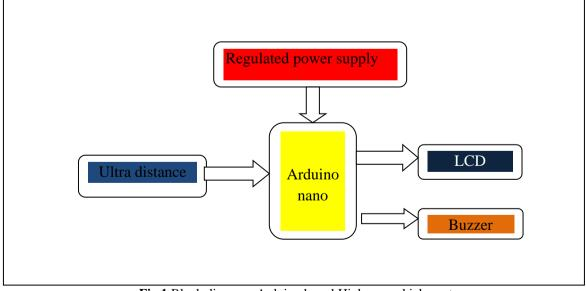


Fig 1.Block diagram Arduino based Highway vehicle system

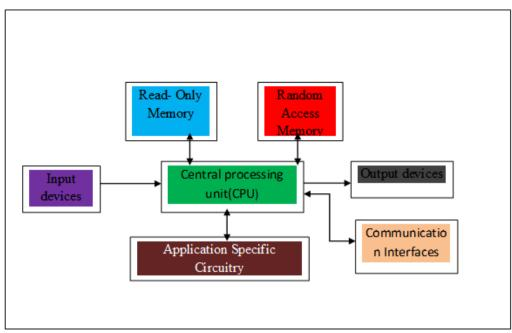


Fig 2. Complete structure of Arduino based Highway vehicle system

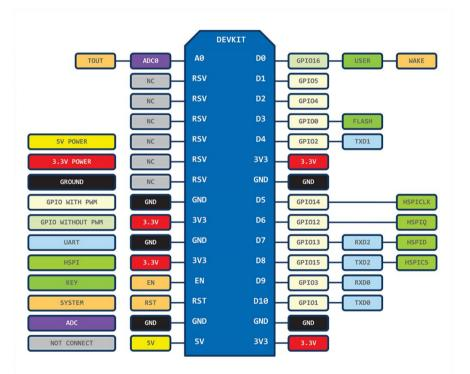


Fig 3 NODE-MCU configuration

# Arduino ATMEL 35473D Specifications:

Microcontroller	ATmega 328P- 8bit AVR family MC
Operating voltage	5V
Recommended input voltage	7-12V
Input voltage limits	6-20V
Analog input pins	6(A0-A5)
Digital I/O pins	14(out of which 6 provide PWM output)
Dc current on 3.3V pin	50Ma
SRAM	2KB

#### PIN DECRIPTION:

Power	Vin,3.3V,5V,GND
Reset	Reset
Analog pins	A0-A5
I/O pins	Digital pins 0-13
Serial	0(Rx), 1(Tx)
External Interrupts	2,3
PWM	3,5,6,9,11
SPI	10(SS),11(MOSI),12(MISO) and 13(SCK)
Inbuilt LED	13
TWI	A4(SDA),A5(SCA)
AREF	AREF

#### **Pin Description**

Most LCDs with 1 controller has 14 Pins and LCDs with 2 controller has 16 Pins (two pins are extra in both for back-light LED connections). Pin description is shown in the table below.

# Pin Configuration table for a 16X2 LCD character display:-

Pin Number	Symbol	Function	
1	Vss	Ground Terminal	
2	Vcc	Positive Supply	
3	Vdd	Contrast adjustment	
4	RS	Register Select; 0→Instruction Register, 1→Data Register	
5	R/W	Read/write Signal; $1 \rightarrow$ Read, $0 \rightarrow$ Write	
6	E	Enable; Falling edge	
7	DB0		
8	DB1	Bi-directional data bus, data transfer is performed once, thru DB0 to DB7, in the case of interface data length is 8-bits; and twice, through DB4 to DB7 in the case of interface data length is 4-bits. Upper four bits first then lower four bits.	
9	DB2		
10	DB3		
11	DB4		
12	DB5		
13	DB6		
14	DB7	-	
15	LED-(K)	Back light LED cathode terminal	
16	LED+(A)	Back Light LED anode terminal	

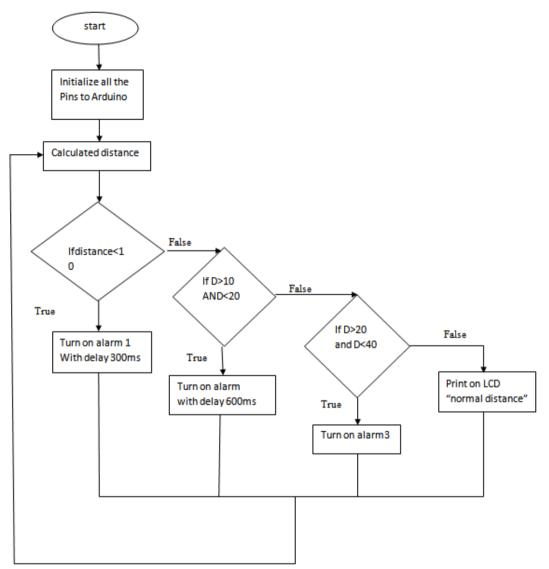


Fig 4. Flow chart of arduino based Highway vehicle security system

This is High sensitivity, Fastresponse and Automaticoperation, performance is stable and long-life, this is specifically Simple drive circuit, Efficient vehicle control when sensors detect and low-costdesign., power consumption is very less, Easily operable.

System is complex, in some places where there is no provision of GSM networks which is difficult, if the hardware destroys when the accident occur the communication is difficult.

# II. Conclusion

This paper titled "ARDUINO BASED HIGH WAY VEHICLE SECURITY SYSTEM" was designed to help a Friendly hardware interaction for the user .In the proposed system we can monitor Status of LDRS and ultrasonic sensor which alerts the user for safe driving and helps to reach their destination safely.This scheme is very supportive to the society to control the traffic efficiently, economical and reduces accidents on highways.




Fig 5 HVSS KIT BEFORE ON





Fig 6 HVSS CKT WITH ALARM 1 DISTANCE<10CM



Arduino Based High Way Vehicle Security System

Fig 7 HVSS CKT WITH ALARM 2 DISTANCE <20CM




Fig 8 HVSS CKT WITH ALARM 3 <30CM

# **III. Future Scope**

We can invoke the technology, so that tracking the person can be done effectively with low cost and we can achieve the task of automatically over riding the signals perfectly. By using IOT technology we can develop our country and also reduces the risk of accidents and make the society accident free and monitors the whole traffic system smoothly.

# Reference

- [1]. Roshan Duraisamy, Zoran Salcic, Maurizio Adriano, and Miguel Morales-Sandoval, "Supporting Symmetric 128-bit AES in Networked Embedded Systems: An Elliptic Curve Key Establishment Protocol-onChip," University of Auckland, University of Rome, National Institute for Astrophysics, Optics and Electronics, 2006.
- Chenxi Zhang, Rongxing Lu, Xiaodong Lin, Pin-Han Ho, and Xuemin (Sherman) Shen, "An Efficient Identity-based Batch [2].
- Verification Scheme for Vehicular Sensor Networks," University of Waterloo, 2008. Yi Qian, Kejie Lu, and Nader Moayeri introduced paper, "Performance Evaluation of Secure MAC protocol For Vehicular Networks," National Institute of Standards and Technology, University of Puerto Rico, 2008. [3].

- [4]. U.S Department of Transportation, National Highway Traffic Safety Administration, "Vehicle Safety Communications Project; Task 3 Final Report; Identify Intelligent Vehicle Safety Applications Enabled by DSRC," Notional Technical information service (22161), Virginia, March 2005.
- William Stallings, "Cryptography and Network Security Principle and practices," New Jersey, NJ: Pearson Prentice Hall, 2010. [5].
- [6]. Paret, D. and Riesco, R., "Multiplexed Networks for Embedded Systems: CAN, LIN, FlexRay, Safe-by-Wire," SAE International, June 20, 2007.
- The NGTP, "Next Generation Telematics Pattern," October 2010. Available: http://telematicsnews.info/2010/10/24/bmw-[7]. announcesngtp-20-next-generation-telematics-pattern\_01241/
- Zagar, D. and Grgic, K., "IPv6 security threats and possible solutions," WAC, July, 2006, pp. 1-7. [8].
- [9]. Zhao, M., Smith, S., and Nicol, D., "Evaluating the Performance Impact of PKI on BGP Security," PKI Research and Development Workshop, Gaithersburg, 2005.
- Wolf M. and Gendrullis, T., "Design, Implementation, and Evaluation of a Vehicular Hardware Security Module," ICISC, 2011. Hersteller Initiative Software, "SHE Secure Hardware Extension V1.1," 2009. Available: <u>http://www.automotive-his.de</u> [10].
- [11].
- Hoppe, T., Kiltz, S., and Dittmann, J., "Security Threats to Automotive CAN Networks Practical Examples and Selected Short-[12]. Term Countermeasures," Computer Safety, Reliability, and Security, 2008.
- [13]. B. A. Forouzan, Cryptography and Network Security. New York, NY: Mc Graw Hill, 2008

#### **BIOGRAPHIES**

Mrs. S. Mani Kuchibhatla. Associate professor EEE department, ACE Engineering college, India. She was born



in the year 1979 and having 17 years of Teaching Experience. She did her B.Tech from JNTU Kakinada, M.Tech from NIT Warangal & pursuing Ph. D from JNTU Kakinada .She has several International and National Journal Publications she is Lifetime member of Indian society of Technical Education (ISTE) and also life time member of Indian institute of Electronics & Tele-communications (IETE). Her areas of i

nterests are power quality improvement, Flexible AC Transmission, PLC& SCADA

Mr. Dasari Pavan kumar Student of EEE department, India. He was born in the year 1998. He did inter from NRI



Junior college Hyderabad, pursuing B.Tech in ACE Engineering College .Actively participated in national level workshops .His area of interests are POWER QUALITY ,POWER ELECTRONICS and IOT Projects related to ELECTRICAL ENGINEERING



Mr.G.sai parkash student of EEE department India.He was born in the year 1998.He did Diploma from Govt.Polytechnic Nizambad,Pursuing B.Tech from ACE Engineering college.Actively participated in National and state level workshops. Interested in ENGINEERING SERVICES ,CONTROL SYSTEMS And MACHINES

Mr.P.Venkatesh Kumar Student of EEE department India.He was born in the year 1997.He did Diploma from



JPNCE college Mahabubnagar, pursuing B.Tech from ACE Engineering college. Actively participated in National level Workshops.Intersted in CONTROL SYESTMS And POWER QUALITY

K.Samanthaka Mani, etal. "Arduino Based High Way Vehicle Security System." IOSR Journal of Electrical and Electronics Engineering (IOSR-JEEE), 15(2), (2020): pp. 01-07. \_\_\_\_\_